

- 3/4" NPT
- Brass Body
- 3-Way Lever-Acting
- Universal

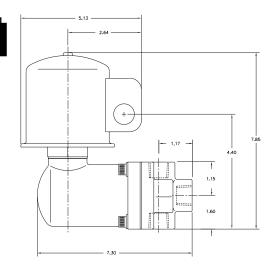


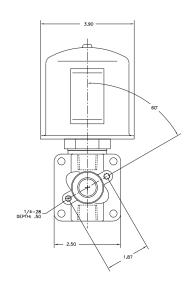
Materials	Seals:	Stainless Steel				
	Orifices:	Stainless Steel				
Electrical	Standard Housing:	Junction Box				
	Optional Housings:	Conduit (NEMA)1, Watertight (NEMA 4)				
	Standard Voltages:	24, 120, 240 AC 60 Hz; 50 Hz available. Contact GC Valves Customer Service for additional voltages.				
	Voltage Tolerance:	±10% of applicable voltage				
	Coil Classes:	F, H				
	Standard Lead Length:	6 inch				
Operating Temperature	Ambient (Nominal):	32° to 125°F				
Mounting	Position:	Vertical Only				
Approvals*	Agency:	UL Listed				

<sup>\*</sup> Not available for all variations

## Dimensions/Weight

Weight (lbs.)



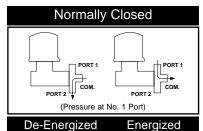


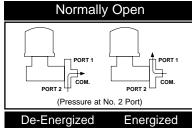


# K13 – 3/4" NPT, Brass Body, Universal

### **Valve Selection List**

Universal





Diverting						
PORT 1 PORT 2 COM. (Pressure at	PORT 2 Com. Port)					
De-Energized	Energized					

Ze	Size		(	Operating Pressure Differential (psi)  Maximum					lax Temp.	Power			Model Code	
Pipe Size	Orifice (		um	Wa	iter	Ligh	t Oil	Heate	nd #6 d Fuel Dil	Max Fluid Te	Consumption (Watts)		Class	( 120V/60HZ — 110V/50HZ Shown
NPT	IN	C <sub>v</sub>	Minim	AC	DC	AC	DC	AC	DC	°F	AC	DC	Coil C	Brass Body
	1/8	.25	0	275	_	275	_	275	_	250	28	_	F*	K13DF1252
0/4	3/16	.58	0	125	_	125	_	125	_	250	28	_	F*	K13DF1352
3/4	1/4	.85	0	100	_	100	_	100	_	250	28	_	F*	K13DF1452
	13/32	1.27	0	25	_	25	_	25	_	250	28	_	F*	K13DF1552

<sup>\*</sup> Class H Coil Recommended for High Temperature Applications

## **Part Numbering**

1 2 3	4	5	6	7	8	9		
K 1 3	D	F	1	2	<b>5</b>	2		
Series	Body Size	Housing*	Seal	Orifice Size	Pipe Connection	Voltage*		
K13	D: Standard	F: Class F H: Class H	1: Stainless Steel	2: 1/8" 3: 3/16" 4: 1/4" 5: 13/32"	5: 3/4"	2: 120/60 110/50 4: 240/60 220/50		
	* See the "Engineering Guide" for additional voltages, variations and options.							

#### **Coil Data**

Coil Family

Type	Size						
D	C300						

Frequency (Hz)		60	50
Nominal Power (VA)	Inrush	278	278
•	Holding	67	72